# The CGC™ Intelligence Platform

The CGC™ (CemBR Global Compendium) is the most comprehensive cement related database and intelligence platform in the world





#### Country dashboard

A snapshot of the market with twelve cement related indicators. Downloadable in PDF.



#### Market and economic data

Macroeconomic and cement data in tabular and graphical form. Compare markets and download in Excel.



#### Manufacturing facilities data

Every cement manufacturing facility with detailed information and data. Interactive maps and tables.

The  $CGC^{\mathbb{M}}$  is accessed via an annual subscription Register now at  $\mathbf{cembrcgc.com}$ 



# 2021 UPDATES

Major markets series:

# Saudi Arabia





### Saudi Arabia - 2021 quick update

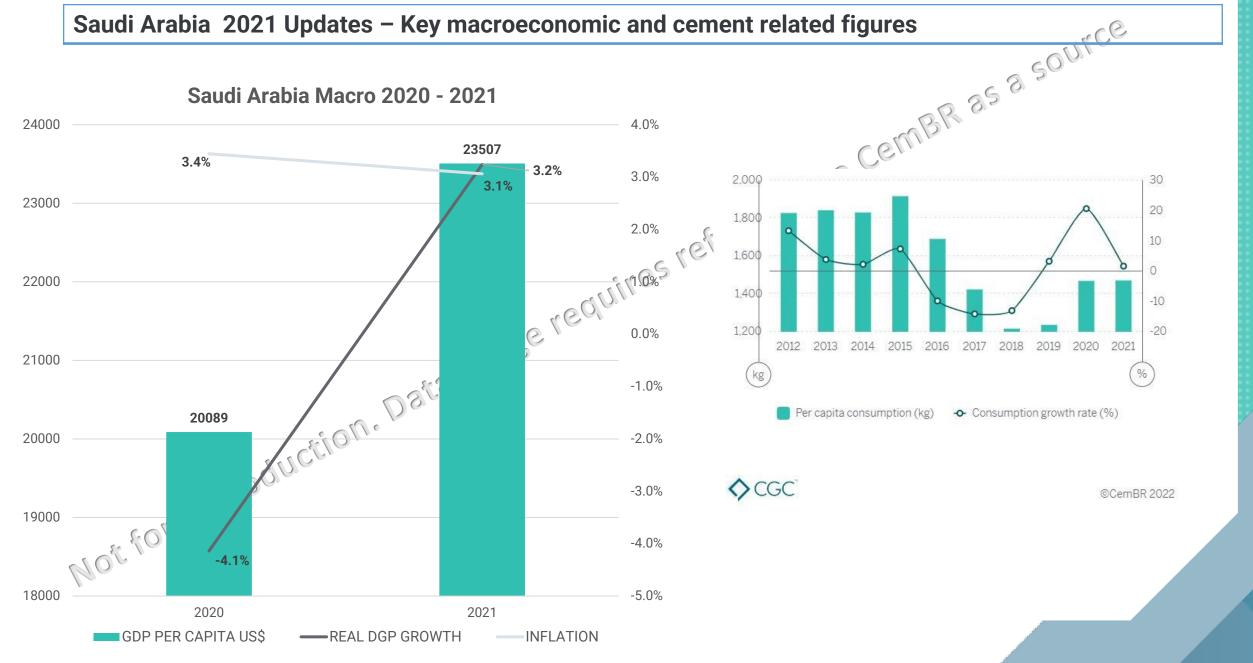
Surprisingly, Saudi Arabia experienced significant growth in 2020 (close to 21% over 2019) despite the pandemic. In 2021 the market also grew, but by a modest 1.7%. Still, consumption in 2021 stood 14.5% lower than the decade high of 2015.

There were no imports into the country in 2021 (as it has been the case for many years now), and exports declined by almost 32%. Nevertheless, exports still count for only 3% of local production so they do not have a significant impact on utilization rates.

There were no changes to the manufacturing configuration of the industry in 2021, except Yamama Saudi Cement Company decided to relocate the former kiln #7 from the older plant to the new location of the Riyadh cement plant by the end of 2024.

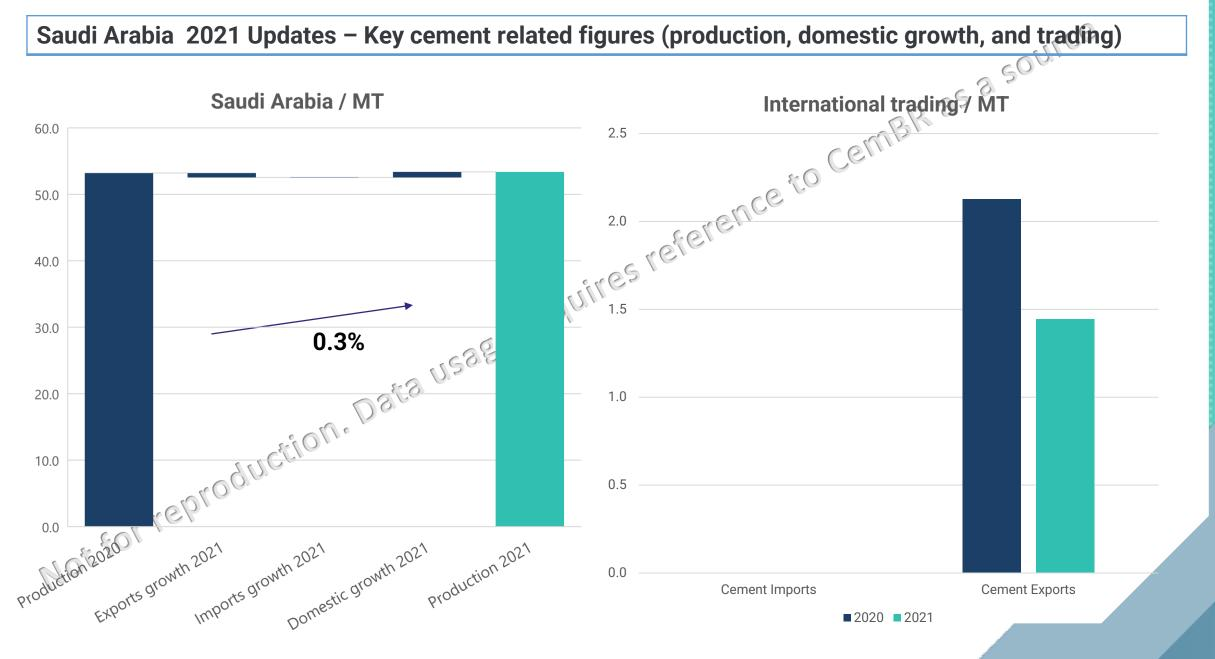


## Saudi Arabia 2021 Updates – Key macroeconomic and cement related figures



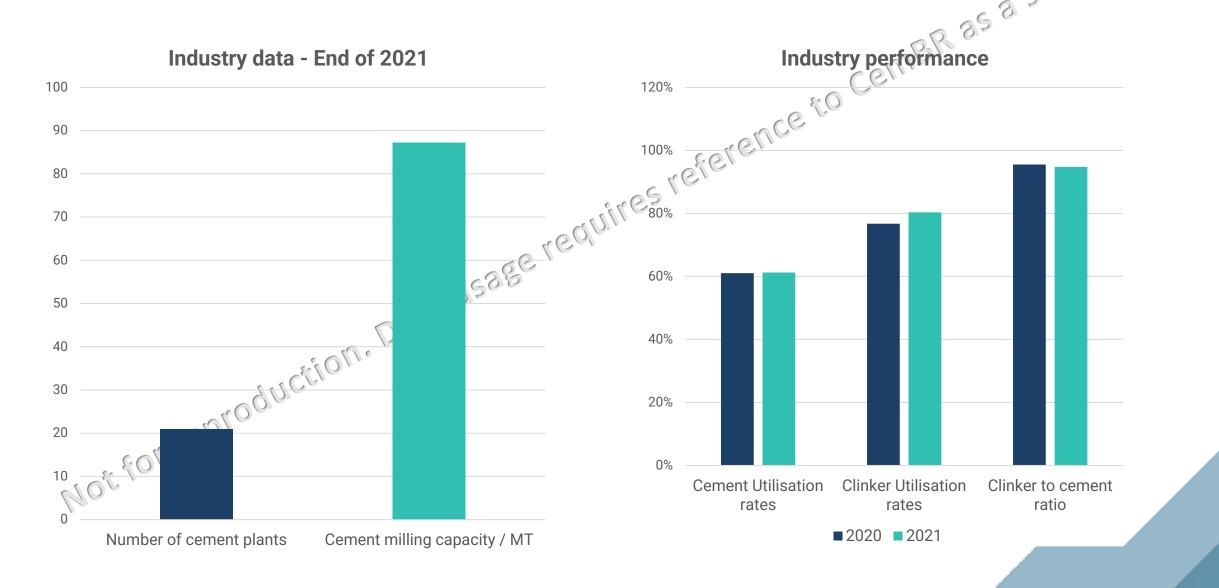


## Saudi Arabia 2021 Updates – Key cement related figures (production, domestic growth, and trading)



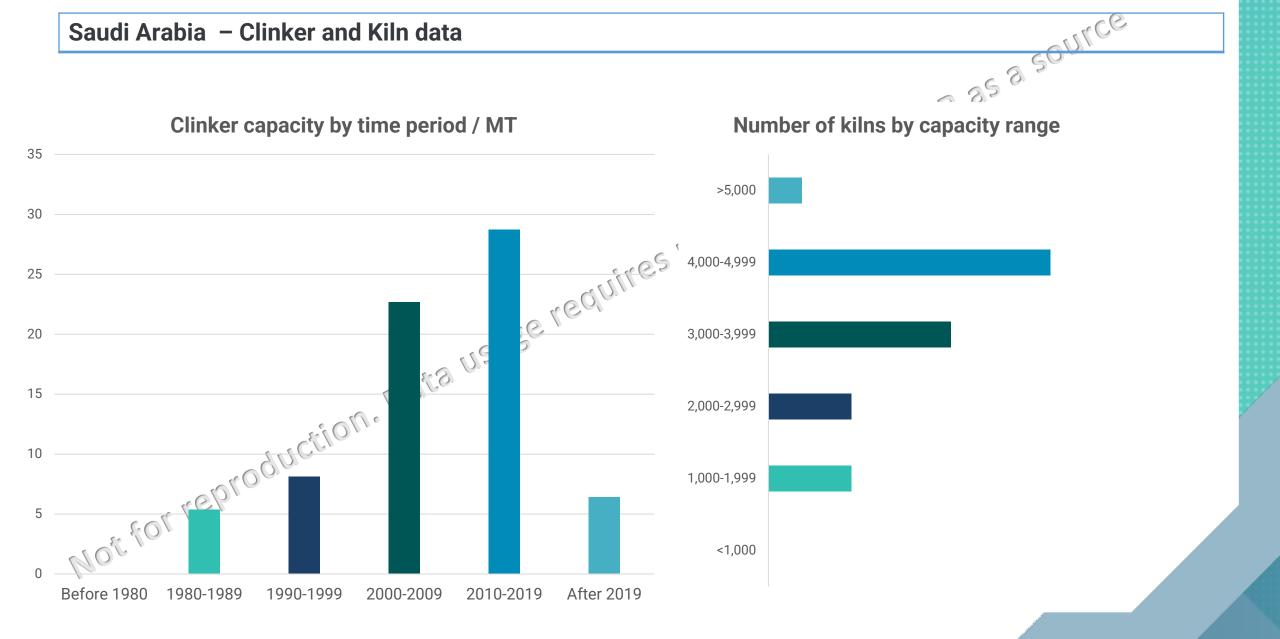


## Saudi Arabia 2021 Updates – Key cement related figures (Industry data and performance)





### Saudi Arabia - Clinker and Kiln data







#### **Country dashboard**

A snapshot of the market with twelve cement related indicators. Downloadable in PDF.



#### Market and economic data

Macroeconomic and cement data in tabular and graphical form. Compare markets and download in Excel.



#### Manufacturing facilities data

Every cement manufacturing facility with detailed information and data. Interactive maps and tables.

The CGC<sup>™</sup> is accessed via an annual subscription Register now at **cembrcgc.com** 





The ultimate "intelligence" provider in the global cement sector

## **Our websites:**

CemBR main website cembrgroup.com



For the CGC: cembrcgc.com







in PDF.



The  $CGC^{TM}$  is accessed via an annual subscription Register now at  ${\bf cembrcgc.com}$ 

