# The CGC<sup>™</sup> Intelligence Platform

The CGC<sup>™</sup> (CemBR Global Compendium) is the most comprehensive cement related database and intelligence platform in the world





#### **Country dashboard**

A snapshot of the market with twelve cement related indicators, Downloadable in PDF.



#### Market and economic data

Macroeconomic and cement Every cement manufacturing data in tabular and graphical facility with detailed information form. Compare markets and and data. Interactive maps and tables.

#### The CGC<sup>™</sup> is accessed via an annual subscription Register now at cembrcgc.com

download in Excel.

CGC

Manufacturing facilities data

CemBR Global Compandium (CGC\*\*) is a trading name of Cement Business Advisory Ltd (CBA).

# **2022 UPDATES**

Major markets series:

# Saudi Arabia





## Saudi Arabia - 2022 quick update

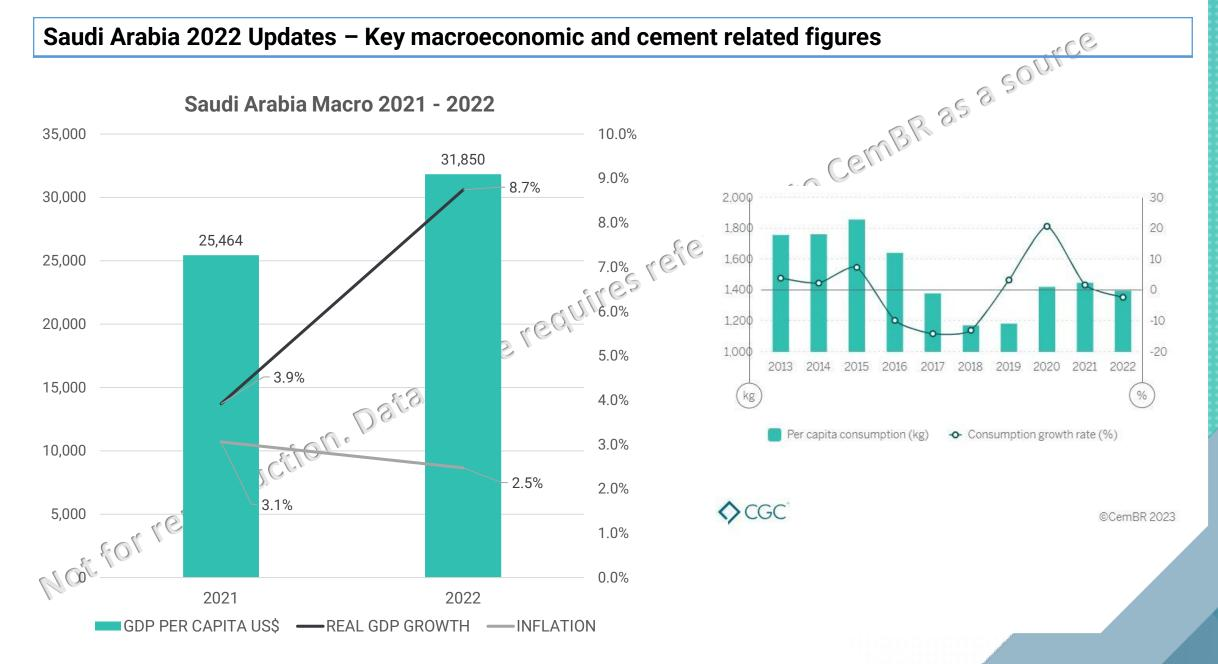
The economy performed exceptionally well in 2022, with an 8.7% growth rate in real terms, pushing GDP per capita over 30,000 US dollars. Both figures are the highest observed in the past decade. Inflation decreased slightly to 2.5%.

The cement sector stagnated despite the highly elevated overall economic activity. Consumption and production dropped by 2.3% and 1.5%, respectively. While no cement was imported, exporters dispatched 1.8 million tonnes, about a quarter more than in 2021.

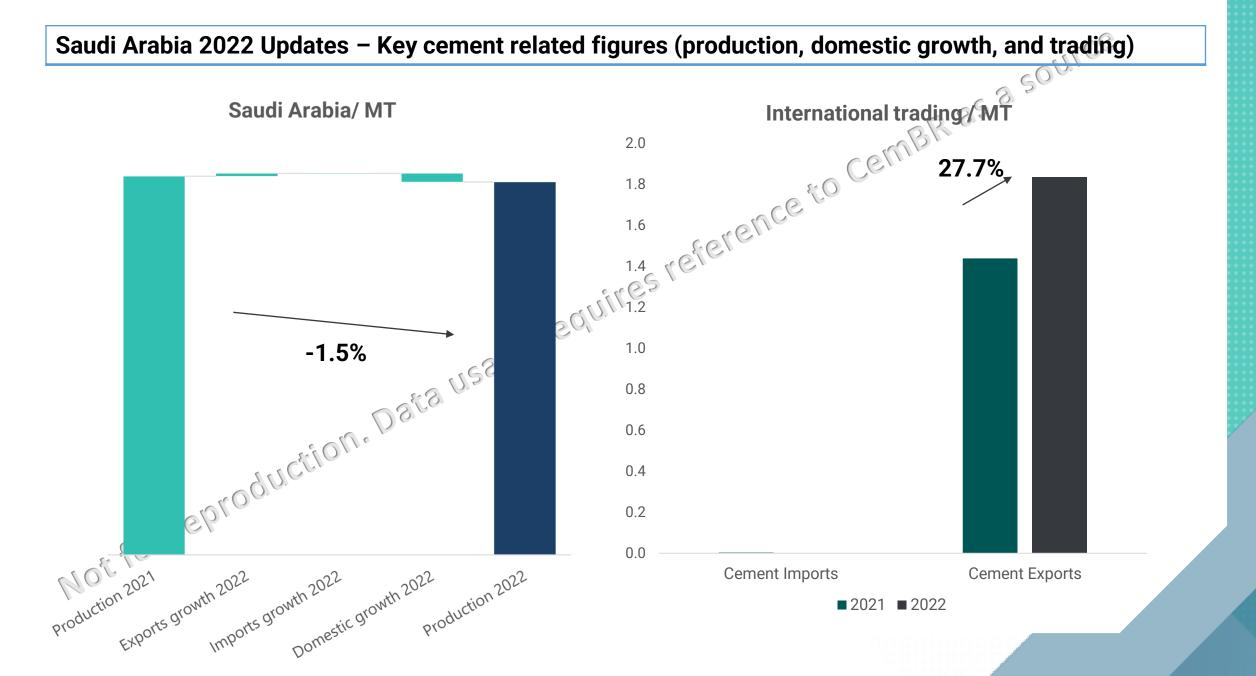
A total of 21 grey and 3 white cement plants were operational in 2022, with Southern Province Cement controlling the largest share of capacity. Clinker imports remained flat YoY (at a very low level) whilst clinker exports saw a minor increase.



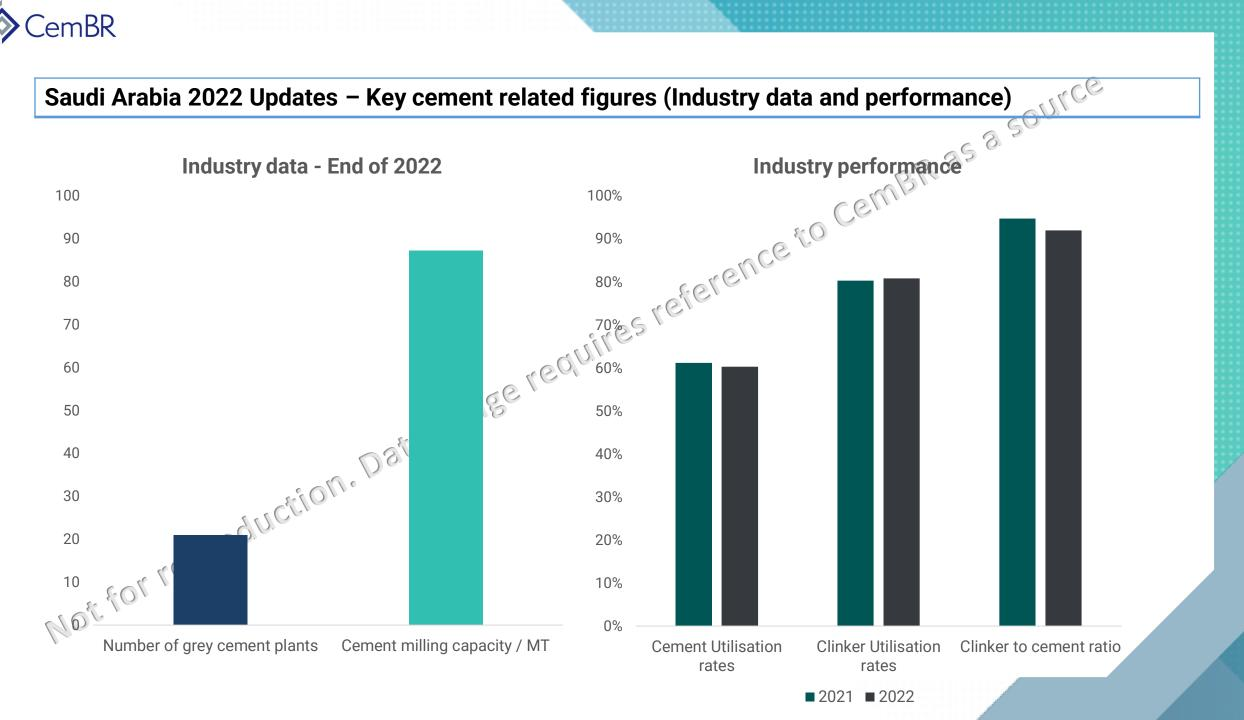




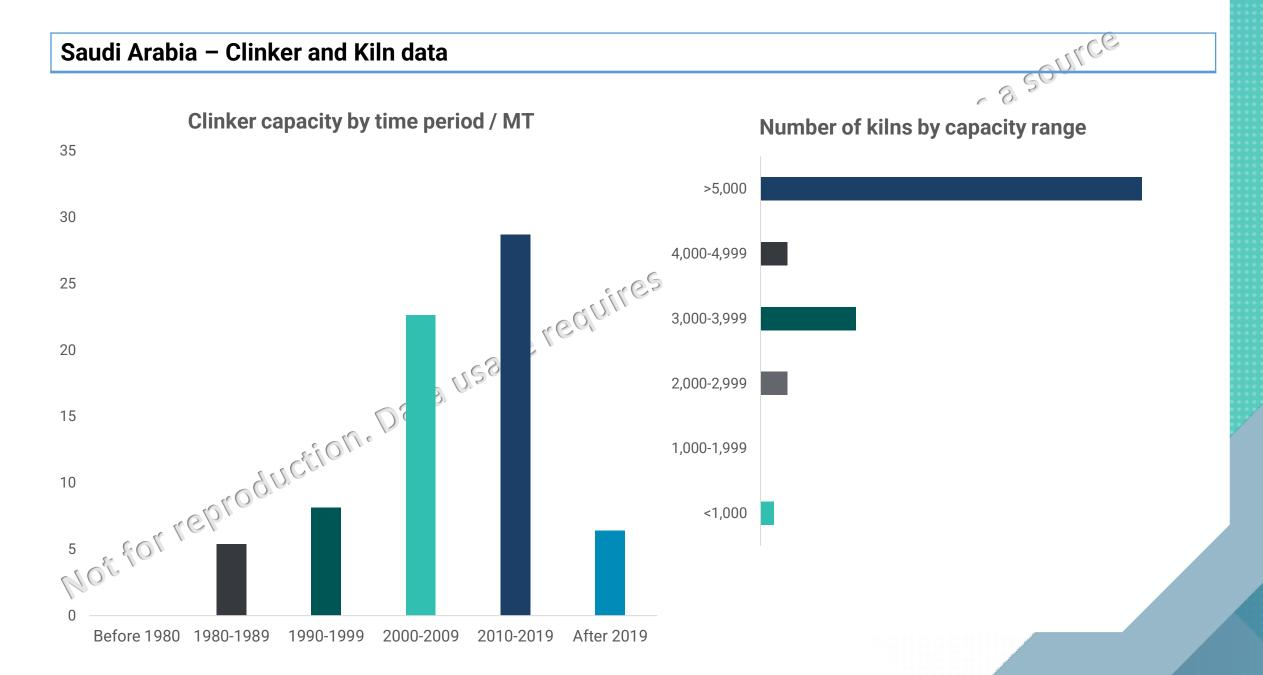
















### **Country dashboard**

A snapshot of the market with twelve cement related indicators. Downloadable in PDF.



### Market and economic data

Macroeconomic and cement data in tabular and graphical form. Compare markets and download in Excel.



#### Manufacturing facilities data

Every cement manufacturing facility with detailed information and data. Interactive maps and tables.

The CGC<sup>™</sup> is accessed via an annual subscription Register now at **cembrcgc.com** 





#### The ultimate "intelligence" provider in the global cement sector

# **Our websites:**

**CemBR** main website cembrgroup.com

For the CGC: cembrcgc.com





## The CGC<sup>™</sup> Intelligence Platform

The CGC<sup>™</sup> (CemBR Global Compendium) is the most comprehensive cement related database and intelligence platform in the world





with twelve cement related

indicators. Downloadable

in PDF.





#### Manufacturing facilities data

CGC

Macroeconomic and cement data in tabular and graphical form. Compare markets and download in Excel.

Every cement manufacturing facility with detailed information and data. Interactive maps and tables.

The CGC<sup>™</sup> is accessed via an annual subscription Register now at cembrcgc.com

