## The CGC<sup>™</sup> Intelligence Platform

The CGC<sup>™</sup> (CemBR Global Compendium) is the most comprehensive cement related database and intelligence platform in the world



# 

#### Country dashboard

A snapshot of the market with twelve cement related indicators. Downloadable in PDF.



Macroeconomic and cement

data in tabular and graphical

form. Compare markets and

download in Excel.

#### Market and economic data Manufacturing facilities data

Every cement manufacturing facility with detailed information and data. Interactive maps and tables.

## The CGC $^{\rm M}$ is accessed via an annual subscription Register now at ${\bf cembrcgc.com}$

♦ CGC<sup>®</sup>

## **2022 UPDATES**

### Major markets series:

## Türkiye



CemBR Global Compendium (CGC\*\*) is a trading name of Cement Business Advisory Ltd (CBA).



#### Türkiye - 2022 quick update

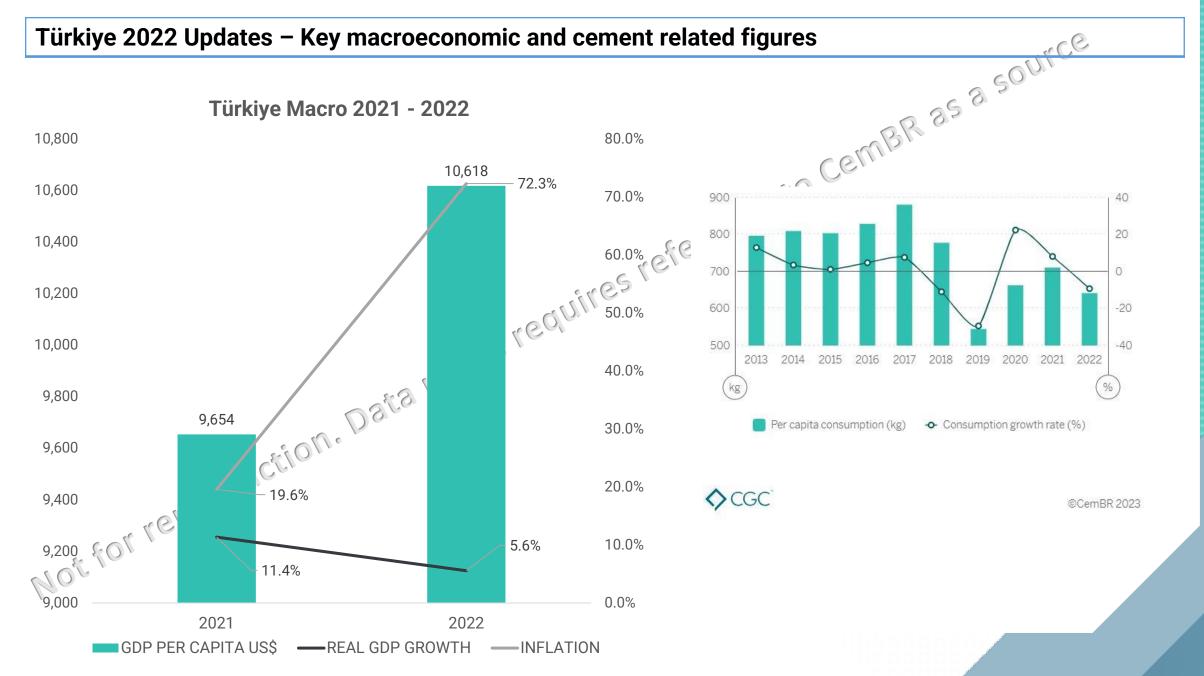
Despite an extraordinarily-high inflation rate of 72.3%, primarily driven by the country's unorthodox (low) interest rate policy, the Turkish economy still managed to grow by 5.6% in real terms in 2022, and GDP per capita surpassed 10,000 US dollars for the first time since 2017.

The cement sector, cement consumption in particular was severely impacted by the highly inflationary environment and dropped by 9.2% YoY. Meanwhile, production saw a 7.1% decline. Exports and imports were both flat YoY, and capacity remained unchanged, having witnessed an increase of 2.5 million tonnes the year before. There were 75 operational grey cement plants in 2022.

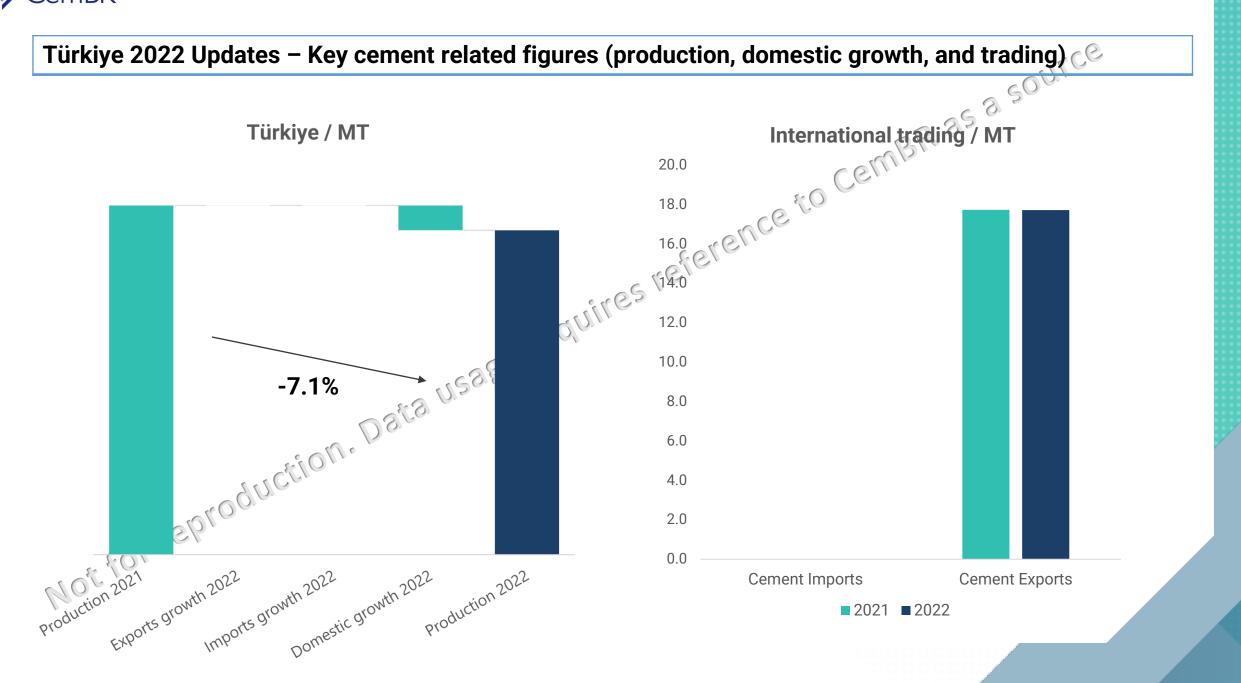
Although clinker's dynamics were similar to those of cement, in terms of production and capacity, traded volumes saw changes YoY. Having been low for 4 years, clinker imports reached 30,000 tonnes in 2022, a noticeable rise from the mere 472 tonnes recorded in 2021. Exports decreased by 28.7% to about 8.4 million tonnes. Consequently, clinker trading surplus shrank by around 3.5 million tonnes.



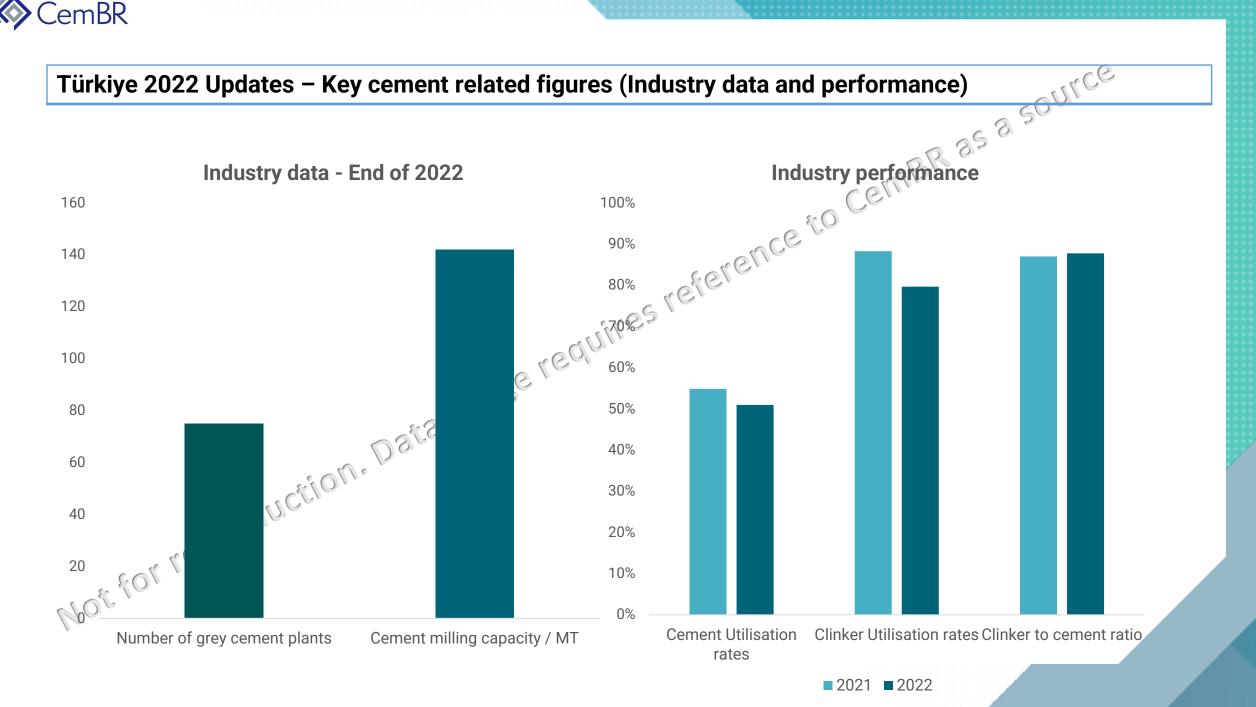




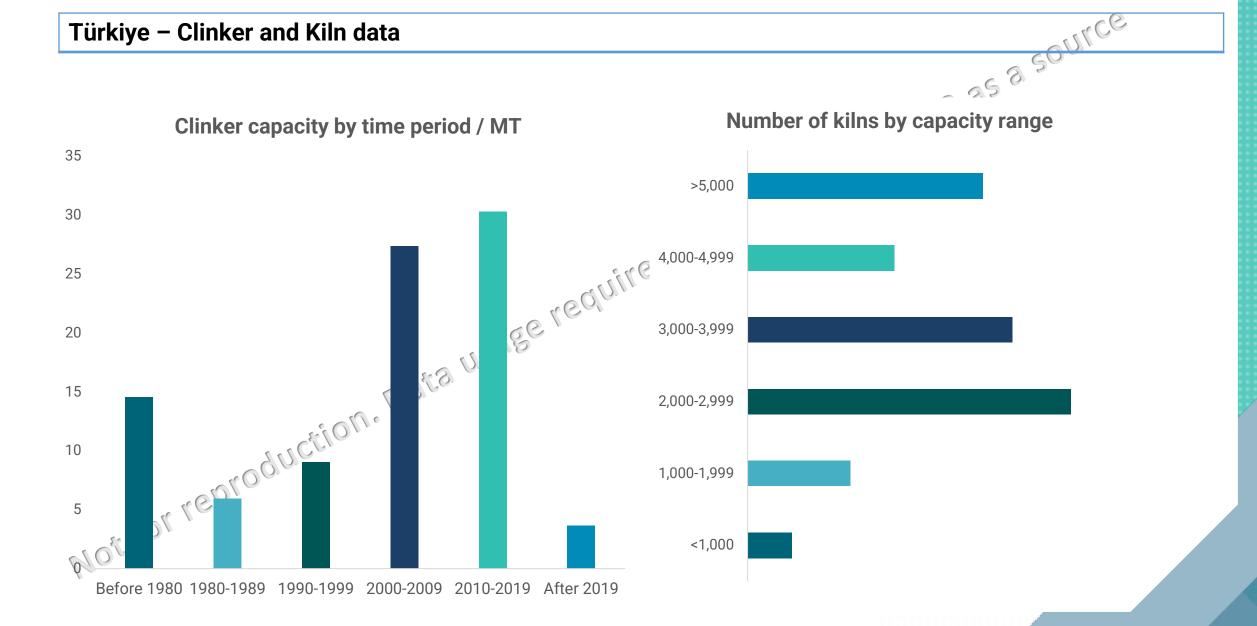
















#### **Country dashboard**

A snapshot of the market with twelve cement related indicators. Downloadable in PDF.



#### Market and economic data

Macroeconomic and cement data in tabular and graphical form. Compare markets and download in Excel.



#### Manufacturing facilities data

Every cement manufacturing facility with detailed information and data. Interactive maps and tables.

## The CGC<sup>™</sup> is accessed via an annual subscription Register now at **cembrcgc.com**





## The ultimate "intelligence" provider in the global cement sector

## **Our websites:**

CemBR main website cembrgroup.com

For the CGC: cembrcgc.com





### The CGC<sup>™</sup> Intelligence Platform

The CGC<sup>™</sup> (CemBR Global Compendium) is the most comprehensive cement related database and intelligence platform in the world





A snapshot of the market

indicators, Downloadable

in PDF.

with twelve cement related



Market and economic data



#### Manufacturing facilities data

Macroeconomic and oement Ev data in tabular and graphical faa form. Compare markets and an download in Excel. ar

Every comment manufacturing facility with detailed information and data. Interactive maps and tables.

CGC

The CGC<sup>™</sup> is accessed via an annual subscription Register now at **cembrcgc.com** 

CamBR Global Compandium (CGC\*\*) is a trading name of Cament Business Advisory Ltd (CBA).